

# Advisory Panel 4: Public Health, Safety, & Logistics

**Metrics Review** 

November 29, 2020

Benchmark (each measured over prior 14 days)	Status 11/4/20	Status 11/11/20	Status 11/18/20	Status 11/25/20
Avg. daily new case count in Brookline = <10 per 100k people	4.5	7.5	10.9	10.8
Avg. daily new case count in Mass. = <10 per 100k people	15.3	20.7	29.4	34.9
Avg. test positivity rate in Brookline = <5.0%	0.44%	0.65%	0.94%	0.84%
Avg. test positivity rate in Massachusetts = <5.0%	1.84%	2.29%	3.02%	3.32%

Because two of these four thresholds have been exceeded, Panel 4 has discussed how we advise PSB to respond. To date, our guidance focuses on enhancements to anti-transmission measures in school. A roll-back to remote-only operations is not warranted at this time, in our view.

#### Updated MA DPH Color Scale

Incidence Rate Color Table



Massachusetts Department of Public Health COVID-19 Dashboard - Thursday, November 12, 2020

Average Daily Incidence Rate per 100,000 Color Calculations

Population					
Group	Under 10K 10K-50K		Over 50K		
Grey	Less than or equal to 10 total cases	Less than or equal to 10 total cases	Less than or equal to 15 total cases		
Green	Less than or equal to 15 total cases	<10 avg cases/100k AND >10 total cases	<10 avg cases/100k AND >15 total cases		
Yellow	Less than or equal to 25 total cases	≥10 avg cases/100k OR ≥5% pos rate	≥10 avg cases/100k OR ≥ 4% pos rate		
Red	More than 25 total cases	≥10 avg cases/100k AND ≥5% pos rate	≥10 avg cases/100k AND ≥4% pos rate		

Brookline is
here as of
11/25/2020
(just over
the line
into yellow
from
areen)

Brookline's population is ~60,000

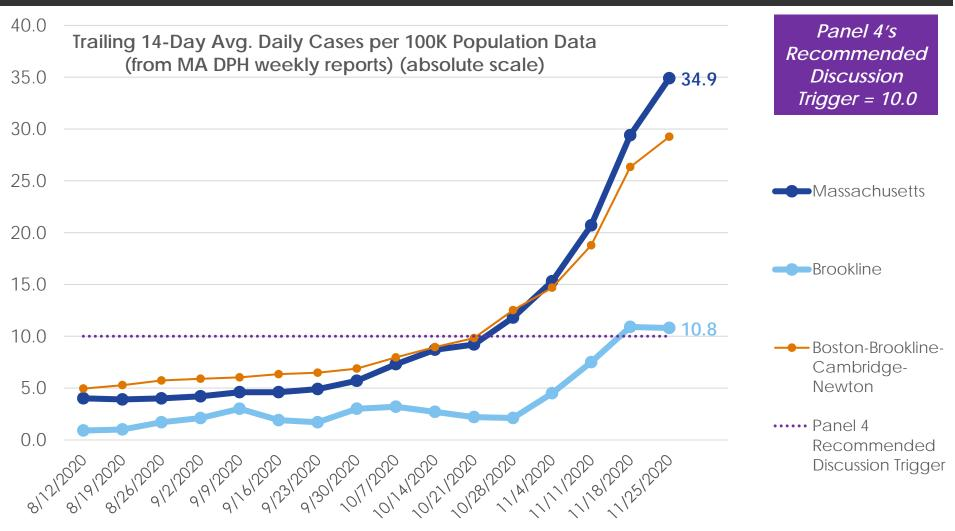
As of 11/5, DPH is using 2019 population estimates derived from a method developed by the University of Massachusetts Donahue Institute. The 2019 estimates are the most currently available data.

27

# What does the 10 cases/100,000 population metric actually mean?

- The metric is based on the average daily new cases over the measuring period (14 days in our case)
- 10 new cases/day per 100k people = 0.01% of the population is being diagnosed COVID+ each day (1 in 10,000 people)

Cohort	Population	Expected New Cases Per Week
Town of Brookline residents	~60,000	Roughly 40
PSB student body	~7,500	Roughly 5
PSB staff	~1,500	Roughly 1



Sources: https://www.mass.gov/info-details/covid-19-response-reporting#covid-19-weekly-public-health-report; https://globalepidemics.org/key-metrics-for-covid-suppression/

#### Statewide Case Count

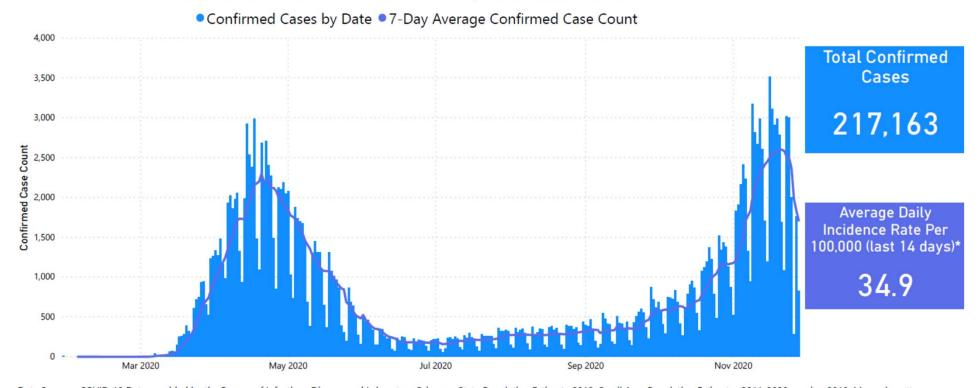


Massachusetts Department of Public Health COVID-19 Dashboard-

Sunday, November 29, 2020

#### **Daily Confirmed Cases (Since March)**

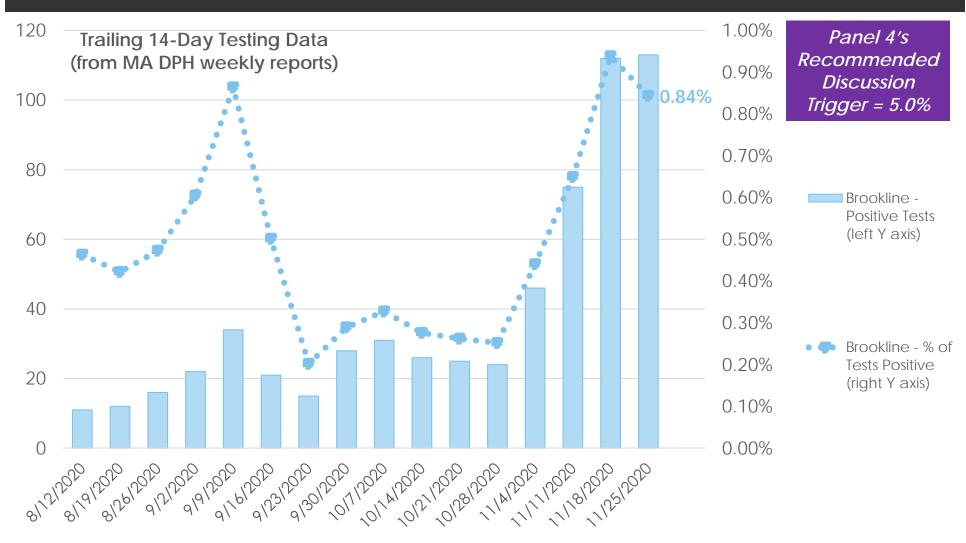
Confirmed COVID-19 Cases To Date by Date Individual Tested



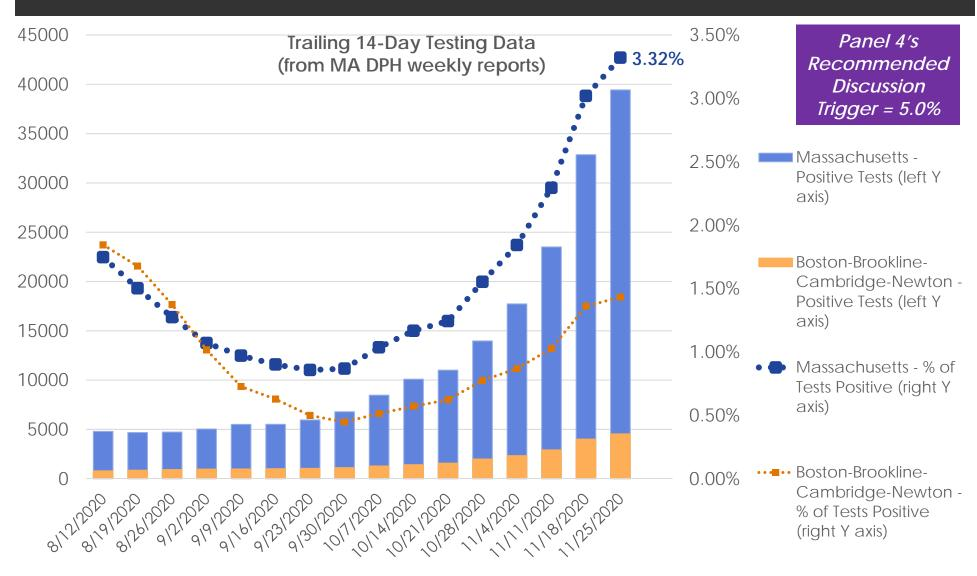
Data Sources: COVID-19 Data provided by the Bureau of Infectious Disease and Laboratory Sciences; State Population Estimate 2019: Small Area Population Estimates 2011-2020, version 2019, Massachusetts Department of Public Health, Bureau of Environmental Health; Tables and Figures created by the Office of Population Health.

Note: all data are current as of 11:59 pm on11/28/2020. Due to lag in reporting by laboratories, counts for most recent dates are likely to be incomplete. \*Last updated Wednesday, November 25, 2020; Covers 11/8/2020-11/21/2020.

5



Source: https://www.mass.gov/info-details/covid-19-response-reporting#covid-19-weekly-public-health-report-



Source: https://www.mass.gov/info-details/covid-19-response-reporting#covid-19-weekly-public-health-report-

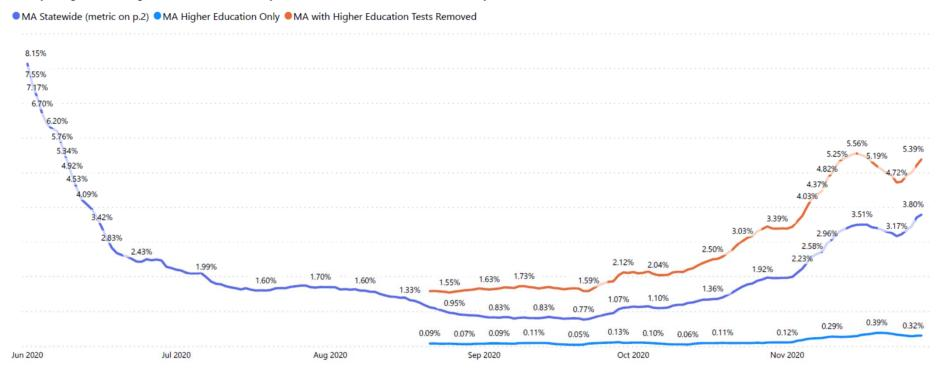
### Statewide Test Positivity



Massachusetts Department of Public Health COVID-19 Dashboard- Sunday, November 29, 2020

#### Testing by Date - Molecular (Percent Positive)

7-Day Weighted Average of Percent of Tests By Molecular Method that are Positive by Test Date



Data Sources: COVID-19 Data provided by the Bureau of Infectious Disease and Laboratory Sciences; Tables and Figures created by the Office of Population Health.

Note: all data are current as of 11:59pm on 11/28/2020. Due to lag in reporting by laboratories, counts for most recent dates are likely to be incomplete. This includes individuals who have had more than one molecular test.

#### Current MA DESE Guidance

https://www.doe.mass.edu/covid19/on-desktop/interpreting-dph-metrics.html

Districts are expected to prioritize in-person learning across all colorcoded categories, unless there is suspected in-school transmission, in accordance with DESE's Guidance on Responding to COVID-19 Scenarios. Transmission in schools is defined as spread of the virus between people during interactions in the school setting. While there have been positive COVID-19 cases of staff and students in schools, most of these infections have occurred outside of the school setting. If there is suspected in-school transmission, then the affected classrooms or schools should temporarily shift to remote learning, in accordance with DESE's Guidance on Responding to COVID-19 Scenarios. Classrooms and schools should reopen after appropriate mitigation strategies have been implemented, as determined in consultation with the local board of health, DPH, and DESE.

#### Current MA DESE Guidance, ctd.

https://www.doe.mass.edu/covid19/on-desktop/interpreting-dph-metrics.html

- Districts and schools in communities designated gray, green, or yellow are expected to have students learning fully in-person, if feasible. A hybrid model should be used only if there is no other way to meet health and safety requirements. Parents and caregivers will continue to have the option to choose a district's remote learning program for their children.
- Schools in red communities should implement hybrid models, while maximizing in-person learning time for high-needs students.

. . .

■ Fully remote instructional models should be implemented only as a last resort in classrooms, schools, or districts when there is suspected in-school transmission or a significant municipal outbreak, in accordance with DESE's Guidance on Responding to COVID-19 Scenarios. Classrooms and schools should reopen after appropriate mitigation strategies have been implemented, as determined in consultation with the local board of health, DPH, and DESE.